

100CrMnSi6-6



General Information

Ovako 832 is a through hardening bearing steel that is mainly used for medium sized bearing rings, but can also be used for machine components that require high tensile strength and high hardness.

- 40 mm maximum wall thickness for through hardening
- · Used for martensitic hardening
- · Can be induction hardened
- · Good machinability in soft annealed condition
- Machiable in hardened condition using hard-turning techniques (CBN tools)
- Ovako 832 is weldable if pre-heated, otherwise risk of hot-cracking
- Very good dimension stability

832K - Bearing quality (BQ) variant

BQ-Steel®

BQ-Steel® is a bearing quality clean steel optimized for fatigue strength and is also ideal for new design solutions outside the bearing industry.

Similar designations

100CrMnSi6-4, ASTM A485 grade 2/B4

Chemical composition

Variant	Cast		С%	Si %	Mn %	Р%	S%	Cr%	Ni %	Mo %
832K IC	10	Min	0.87	0.60	1.50	-	-	1.40	0.10	0.06
	Max	0.97	0.80	1.70	0.015	0.015	1.70	0.25	0.10	

Mechanical Properties

Variant	Condition	Format	Dimension [mm]	Yield strength min [MPa]	Tensile strength [MPa]	Hardness
832K	+SA	All formats	24 < 190	-	-	230 HB typical
	+Q/T(m)	Ring, wall	< 15	1700	2300 typical	62 HRC typical

Rp_{0.2} * R_{eh}, ** R_{el}

Transformation temperatures

	Temperature °C
MS	229
AC1	749
AC3	723

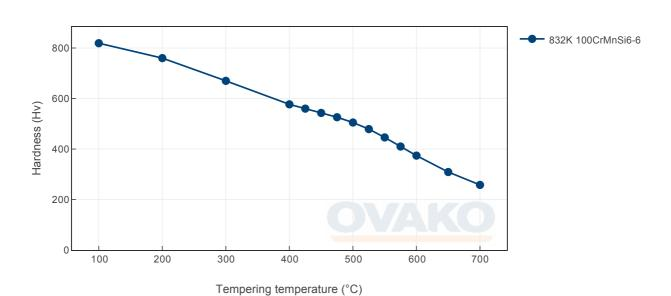
Heat treatment recommendations

Treatment	Condition	Temperature cycle	Cooling/quenching	
Hot forging	+U	800-1100C	In air	
Normalizing +N		880-910C	In air	
Spheroidize annealing +SA		RT-810°C 1h, 810°C 2h, 810-740°C 1h, 740-650°C 10h	In air	
Stress relieve annealing +SRA		550-650C 2h	In air	
Quenching	+Q	830-870C 20-60 min (martensitic)	Oil quench (temper within 2h)	
Tempering	+T	160-500C (see diagram)	In air	

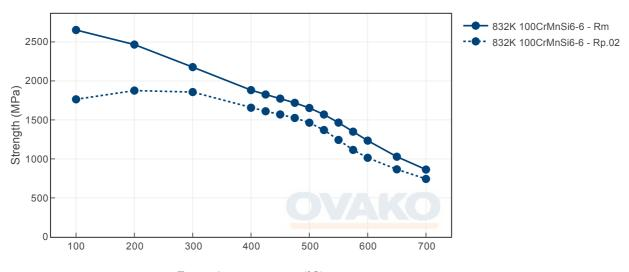
Heat Treatment Guide generated Graphs

The following graphs are generated from a theoretical model. For further info see the Heat treatment guide module. Select a specific grade version for individual display.

Tempering Diagram (hardness)

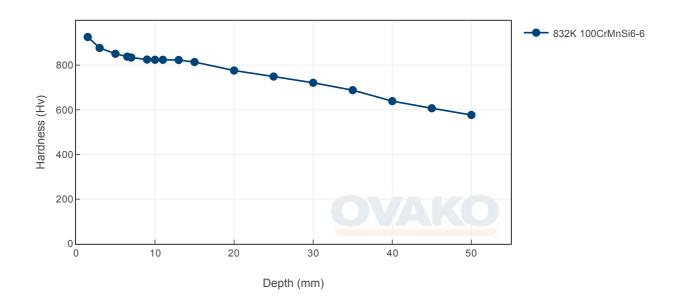


Tempering Diagram (strength)

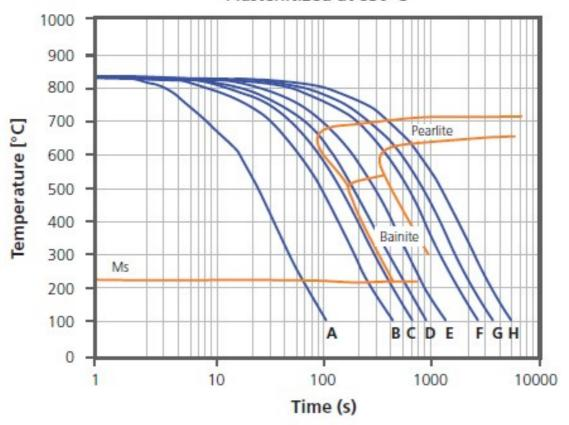


Tempering temperature (°C)

Jominy

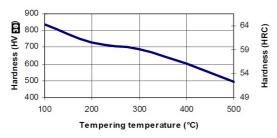


CCT – Ovako 832 Austenitized at 830°C



	Α	В	С	D	E	F	G
T ₈₋₅ [s]:	25	100	150	200	500	800	1200
Hv ₃₀ :	820	813	750	627	410	316	316

Tempering response



Tempering response for Ovako 832K. Austenitized at 830°C for 30min and hardened in air. Tempered one hour at each tested temperature level

Steel cleanliness

Micro inclusions									Macro inclusions			
Applied standard	ASTI	ASTM E45								Applied standard	ISO 3763 (Blue fracture)	
Sampling	ASTI	M A295	5							Sampling	Statistical testing on billets	
Maximum average	Α	А В			С			D				
limits	Th	Не	Th	Не	Th	Не	Th	Не		Limits	< 2,5 mm/dm ²	
	2,0	1,5	0,8	0,1	0	0	0,5	0,3				

SUSTAINABILITY-ENVIRONMENTAL IMPACT DATA

At Ovako sustainability and reduction of our environmental impact is a major focus in everything we do. Further information is found here.

In many international comparisons the crude steel Scope 1-2 emission is a key parameter, ie. the CO_2 emission from the steel works itself.

As of 1 January 2022 we carbon offset all our scope 1 and 2 volume shown below.

Steel works	Hofors	Smedjebacken	Imatra
CO2e/kg	120	62	76

To get the full picture of our products environmental impact we have to look at all of our CO_2 emission sources. Not only the steel work Scope 1-2 itself, but all operations downstream in our production, heating and heat treatment furnaces etc (full scope 1-2) as well as all the emission from input material, eg. alloys, scope 3.

Steel Grade	Format	© Condition	· · ·	Climate compensated Net emission = Scope 3 (CO2e kg /1000 kg steel) Scope 1 - 2 = 0 (compensated)
832K	Round bar	+SA	632	236
832K	Tube,wall	+SA	658	256

To get the full picture of our products environmental impact we have to look at all of our CO₂ emission sources. Not only the steel work Scope 1-2 itself, but all operations downstream in our production, heating and heat treatment furnaces etc (full scope 1-2) as well as all the emission from input material, eg. alloys, scope 3.

Other properties (typical values)

Youngs module (GPa)	Poisson's ratio (-)	Shear module (GPa)	Density (kg/m3)
210	0.3	80	7800
Average CTE 20-300°C (μm/m°K)	Specific heat capacity 50/100°C (J/kg°K)	Thermal conductivity Ambient temperature (W/m°K)	Electrical resistivityAmbient temperature (μΩm)
12	460 - 480	40 - 45	0.20 - 0.25

Contact us

Would you like to know more about our offers? Don't hesitate to contact us:

Via e-mail: info@ovako.com

Via telephone: +46 8 622 1300

For more detailed information please visit http://www.ovako.com/en/Contact-Ovako/

Disclaimer

The information in this document is for illustrative purposes only. The data and examples are only general recommendations and not a warranty or a guarantee. The suitability of a product for a specific application can be confirmed only by Ovako once given the actual

conditions. The purchaser of an Ovako product has the responsibility to ascertain and control the applicability of the products before using them. Continuous development may necessitate changes in technical data without notice. This document is only valid for Ovako material. Other material, covering the same international specifications, does not necessarily comply with the properties presented in this document.